

## MMAE Antibody Drug Conjugate (ADC) ELISA Assay Kit

Catalog Number: KTR-757 (1 x 96 wells) For Research Use Only. Not for use in diagnostic procedures.

v. 1.0

EAGLE BIOSCIENCES, INC.

20A Northwest Blvd., Suite 112, Nashua, NH 03063 Phone: 617-419-2019 Fax: 617-419-1110 WWW.EAGLEBIO.COM



#### **INTENDED USE**

The Eagle Biosciences MMAE (Monomethyl auristatin E) Antibody Drug Conjugate (ADC) ELISA Assay Kit (enzyme-linked immunoassay kit) is intended for use in the quantitative determination of antibody-MMAE-conjugate level in test sample. It is useful for pre-clinical and clinical pharmacology study of MMAE Antibody Drug Conjugate (ADC).

- Samples from tissue/cell culture and serum samples from human, rat, mouse, primate, etc. can be used directly with this kit.
- Both humanized monoclonal antibody based MMAE-ADC and mouse monoclonal antibody based MMAE-ADC can be measured with this kit.

#### PRINCIPLE OF THE ASSAY

The Eagle Biosciences MMAE Antibody Drug Conjugate (ADC) ELISA Assay Kit is designed, developed and produced for the quantitative measurement of antibody Monomethyl auristatin E (MMAE) conjugate in serum. The assay utilizes the competitive immunoassay technique with an antibody that exclusively binds to Monomethyl auristatin E.

Assay calibrators (antibody MMAE conjugate) and test serum samples are added directly to wells of a microtiter plate that is coated with specific anti-MMAE antibody. Subsequently, a horseradish peroxidase (HRP) conjugated MMAE is added to each well. During the incubation period, the antibody MMAE conjugate competes with the HRP conjugated MMAE for the limited binding sites of anti-MMAE antibody. An immune complex of well coated "anti-MMAE antibody – HRP conjugated MMAE" is formed. The unbound antibodies and buffer matrix are removed in the subsequent washing step. For the detection of this immunocomplex, the well is then incubated with a substrate solution in a timed reaction, which is terminated with an acidic reagent (i.e. ELISA stop solution). The absorbance is then measured in a spectrophotometric microplate reader. The enzymatic activity of the immunocomplex bound to the wall of each microtiter well is inversely proportional to the amount of antibody-MMAE conjugate in the test sample. A calibration curve is generated by plotting the absorbance versus the respective antibody-MMAE conjugate concentration for each calibrator on a 4-parameter or log-logit curve fitting. The concentration of antibody-MMAE conjugate in test samples is determined directly from this calibration curve.

#### **REAGENTS: Preparation and Storage**

This Human MMAE Antibody Drug Conjugate (ADC) ELISA Assay Kit must be stored at  $2 - 8^{\circ}$ C upon receipt. For the expiration date of the kit refer to the label on the kit box. All components are stable until the expiration date.

Allow all reagents to come to room temperature prior to use. Regents from different kit lot numbers should not be combined or interchanged.

#### 1. Anti-MMAE Antibody Coated Microplate (Cat. No. 30748)

One microplate with twelve by eight strips (96 wells total) coated with specific anti-MMAE antibody. The plate is framed and sealed in a foil zipper bag with a desiccant. This reagent should be stored at  $2-8\,^{\circ}\text{C}$  and is stable until the expiration date on the kit box.

#### 2. HRP Conjugated MMAE (Cat. No. 30685)

One vial containing  $\bf 3$  mL of ready to use HRP labeled MMAE in a stabilized protein matrix. This reagent should be stored at  $2-8^{\circ}$ C and is stable until the expiration date on the kit box.

MMAE Antibody Drug Conjugate (ADC) ELISA Assay Kit

Catalog Number: KTR-757

WWW.EAGLEBIO.COM

#### 3. ELISA Wash Concentrate (Cat. No. 10010)

One bottle containing **30 mL** of 30-fold concentrate. Before use the contents must be diluted with **870 mL** of demineralized water and mixed well. Upon dilution, this yields a working wash solution containing a surfactant in phosphate buffered saline with a non-azide, non-mercury preservative. The diluted wash solution may be stored at room temperature and is stable until the expiration date on the kit box.

#### 4. ELISA HRP Substrate (Cat. No. 10020)

One bottle containing **15 mL** of tetramethylbenzidine (TMB) with hydrogen peroxide. This reagent should be stored at  $2 - 8^{\circ}$ C and is stable until the expiration date on the kit box.

#### 5. ELISA Stop Solution (Cat. No. 10030)

One bottle containing **15 mL** of stop solution. This reagent may be stored at  $2 - 8^{\circ}$ C or room temperature and is stable until the expiration date on the kit box.

#### 6. Antibody-MMAE Conjugated Zero Calibrator (Cat. No. 30711)

One vial containing **30mL** zero calibrator (30711). This reagent is used for diluting the calibration stock t make assay calibrators, as well as for diluting test samples. This reagent should be stored at 2-8°C and is stable until the expiration date on the kit box.

### 7. Antibody-MMAE Conjugated Calibration Stock (Cat. No. 30712) (Not provided in the kit – OPTIONAL)

One vial (30712) containing the calibration stock of antibody-MMAE-conjugate in a lyophilized (**0.5 mL**) serum based matrix with a non-azide preservative. **Refer to the vial for exact concentration of the standard.** This reagent should be stored at  $2-8^{\circ}$ C and is stable until the expiration date on the kit box.

#### **SAFETY PRECAUTIONS**

The Human MMAE Antibody Drug Conjugate (ADC) Assay Kit reagents must be used in a professional laboratory environment and is for Research Use Only and is not to be used in diagnostic procedures. Only source material from which reagents of bovine serum was derived in the contiguous 48 United States. It was obtained only from donor health animals maintained under veterinary supervision and found free of contagious diseases. Wear gloves while performing this assay and handle these reagents as if they were potentially infectious. Avoid contact with reagents containing TMB, hydrogen peroxide, or sulfuric acid. TMB may cause irritation to skin and mucous membranes and cause an allergic skin reaction. TMB is a suspected carcinogen. Sulfuric acid may cause severe irritation on contact with skin. Do not get in eyes, on skin, or on clothing. Do not ingest or inhale fumes. On contact, flush with copious amounts of water for at least 15 minutes. Use Good Laboratory Practices.

#### MATERIALS REQUIRED BUT NOT PROVIDED

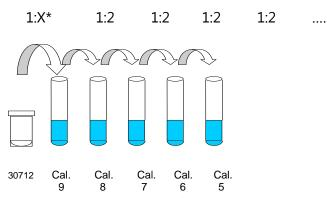
- Antibody-MMAE Conjugated Calibration Stock (Cat. No. 30712)
- Precision single channel pipettes capable of delivering 25 μL, 50 μL, and 100 μL, etc.
- Repeating dispenser suitable for delivering 100 μL.
- Disposable pipette tips suitable for above volume dispensing.
- Disposable 12 x 75 mm or 13 x 100 glass or plastic tubes.
- Disposable plastic 100 mL and 1000 mL bottle with caps.
- Aluminum foil.
- Deionized or distilled water.

MMAE Antibody Drug Conjugate (ADC) ELISA Assay Kit 3/10
Catalog Number: KTR-757 WWW.EAGLEBIO.COM

- Plastic microtiter well cover or polyethylene film.
- ELISA multichannel wash bottle or automatic (semi-automatic) washing system.
- Spectrophotometric microplate reader capable of reading absorbance at 450/650 nm or 450/620 nm.

#### **REAGENT PREPARATION**

- 1. Prior to use allow all reagents to come to room temperature. Reagents from different kit lot numbers should not be combined or interchanged.
- 2. ELISA Wash Concentrate must be diluted to working solution prior to use. Please see REAGENTS section for details.
- 3. Reconstitute calibration stock 30712 with **0.5 mL** DI-water. Dilute the reconstituted calibration stock (30712) 1:X\* using the zero calibrator (30711) to obtain a level nine calibrator at 4 μg/mL. Further create calibrator level eight to two by 1:2 serial dilutions to obtain these calibrators with concentrations of 2 μg/mL, 1 μg/mL, 0.5μg/mL, 0.25 μg/mL, 0.125 μg/mL, 0.063 μg/mL and 0.032 μg/mL. Assay calibrators should be used within 2 hours and should be stored below -20°C. Do not exceed 3 freeze-thaw cycles.



 $X^*$  = the concentration of 30712 / 4

#### 4. Test Configuration

ROW	STRIP 1	STRIP 2	STRIP 3	STRIP 4
Α	STD 1	STD 5	STD 9	SAMPLE 4
В	STD 1	STD 5	STD 9	SAMPLE 4
С	STD 2	STD 6	SAMPLE 1	SAMPLE 5
D	STD 2	STD 6	SAMPLE 1	SAMPLE 5
E	STD 3	STD 7	SAMPLE 2	
F	STD 3	STD 7	SAMPLE 2	
G	STD 4	STD 8	SAMPLE 3	
Н	STD 4	STD 8	SAMPLE 3	

The validation data of this test was generated by using <u>Antibody-MMAE Conjugated Stock</u> (<u>Cat. No. 30712</u>). To order this calibrator stock, please order Ab-MMAE Conjugated Stock (Cat. No.30712).

#### **Assay Procedure**

- 1. Place a sufficient number of Anti-MMAE antibody coated microwell strips/wells in a holder to run human Anti-MMAE standards, controls and unknown samples in duplicate.
- 2. Add 100 µL of calibrators and test samples into the designated microwells.
- 3. Seal the plate wells securely, cover with foil or other material to protect from light, and rotate on an ELISA plate shaker (small orbit radius) for 30 minutes at 400 to 450 rpm.
- 4. **Immediately** add **25 μL** of HRP Conjugated MMAE (cat# 30719) to each well. (*Note: no wash step before add the HRP conjugated MMAE*)
- 5. Seal the plate wells securely, cover with foil or other material to protect from light, and rotate on an ELISA plate shaker (small orbit radius) for **2 hr. ± 10 minutes** at 400 to 450 rpm.
- 6. Wash each well 5 times by dispensing 350 µL of working wash solution into each well and then completely aspirating the contents. Alternatively, an automated microplate washer can be used.
- 7. Add **100 µL** of ELISA HRP Substrate into each of the wells.
- 8. Cover the plate with aluminum foil or other material to avoid exposure to light. Incubate plate static, at room temperature for **20 minutes**.
- 9. Immediately add **100 µL** of ELISA Stop Solution into each of the wells. Mix gently.
- 10. Read the absorbance at 450 nm.

#### **PROCEDURAL NOTES**

- 1. It is recommended that all calibrators and unknown samples be assayed in duplicate. The average absorbance reading of each duplicate should be used for data reduction and the calculation of results. It is recommended to add external controls to each assay.
- 2. Keep light sensitive reagents in the original amber bottles.
- 3. Store any unused antibody coated strips in the foil zipper bag with desiccant to protect from moisture.
- 4. Careful technique and use of properly calibrated pipetting devices are necessary to ensure reproducibility of the test.
- 5. Incubation times or temperatures other than those stated in this insert may affect the results.
- 6. An orbital mixer with a larger orbit radius (e.g. > 1 cm) may be used at speeds of 150 to 200 rpm.
- 7. Avoid air bubbles in the microwell as this could result in lower binding efficiency and higher CV% of duplicate reading.
- 8. All reagents should be mixed gently and thoroughly prior to use. Avoid foaming.
- 9. If adapting this assay to automated ELISA system such as DS-2, DSX or Trituras, a procedural validation is necessary if there is any modification of the assay procedure.

#### **INTERPRETATION OF RESULTS**

It is recommended to use a 4-parameter or log-logit calibration curve fitting.

- 1. Calculate the average absorbance for each pair of duplicate test results.
- 2. The calibration curve is generated by the corrected absorbance of all calibrator levels on the ordinate against the calibrator concentration. Appropriate computer assisted data reduction programs should be used for the calculation of results.

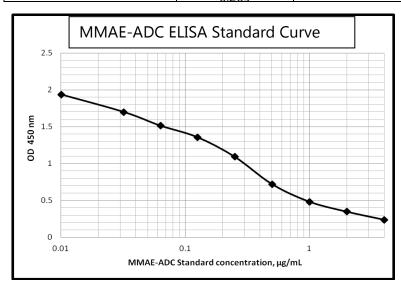
The antibody-MMAE conjugate concentrations for the test samples are read directly from the calibration curve using their respective corrected absorbance.



#### **EXAMPLE DATA AND STANDARD CURVE**

A typical absorbance data and the resulting standard curve from Human MMAE Antibody Drug Conjugate (ADC) ELISA Assay Kit are represented. This curve should not be used in lieu of standard curve run with each assay.

Well I.D.	OD 450 nm	OD 450 nm Absorbance	
	Readings	Average	B/B <sub>0</sub>
Cal-1: 0.000 µg/m	2.010 L 1.866	1.938	100.0%
Cal-2: 0.032 µg/ml		1.701	87.8%
Cal-3: 0.063 µg/ml		1.516	78.2%
Cal-4: 0.125 µg/ml		1.360	70.2%
Cal-5: 0.250 µg/ml		1.095	56.5%
Cal-6: 0.500 µg/mL		0.724	37.4%
Cal-7: 1.000 µg/ml	0.452	0.486	25.1%
Cal-8: 2.000 µg/ml	0.246	0.351	18.1%
Cal-9: 4.000 µg/ml	0.204	0.276	14.2%



#### LIMITATION OF THE PROCEDURE

- 1. This assay requires serum or plasma sample for testing.
- 2. Serum or plasma samples from different species may show different matrix background. A modification of test procedure may be necessary for measuring rodent samples.
- 3. For sample values greater than 4 µg/mL, it is recommended to re-assay samples with dilution (i.e. 1:10 or 1:100 with zero calibrator matrix. This calibrator zero is available from kit manufacturer. Using a different buffer matrix for sample dilution may cause false high or low value because of matrix effect.). The best assay precision and most reliable test result is located between 15% B/B<sub>0</sub> to 90% B/B<sub>0</sub> of the standard curve.
- 4. Cell culture or tissue culture samples should be validated with total binding and other performance specifications before being used.
- 5. The kit calibrators are based on MMAE conjugated antibody or ADC concentration. It is not based on free MMAE concentration. The MMAE-ADC in different linker and DAR may give different curve shift.

#### **QUALITY CONTROL**

To assure the validity of the results each assay should include adequate controls.

#### PERFORMANCE CHARACTERISTICS

#### Sensitivity

The analytical sensitivity (LLOD) of this MMAE ADC EIA as determined by the 2 times standard deviation below the mean of  $B_0$  on 8 duplicate determinations of zero standard ( $B_0$ ) is approximately 0.0435 µg/mL.

#### **Specificity**

This MMAE-ADC EIA doesn't show any cross reactivity to MMAF-ADC, DM1-ADC and DUO-6-ADC.

#### **High Dose "hook" effect**

This assay has showed that it didn't have any high dose "hook" effect for MMAE ADC levels up to 1,000 µg/mL.

#### Precision

The intra-assay precision was validated by measuring three calibrators (L3, L6 and L8) in eight replicate determinations. The CV% is 7.1%, 6.7% and 11.0%.

MMAE Antibody Drug Conjugate (ADC) ELISA Assay Kit Catalog Number: KTR-757



#### Linearity

Two samples were diluted with zero calibrator matrix and tested. The results of MMAE ADC dilution recovery value are as follows:

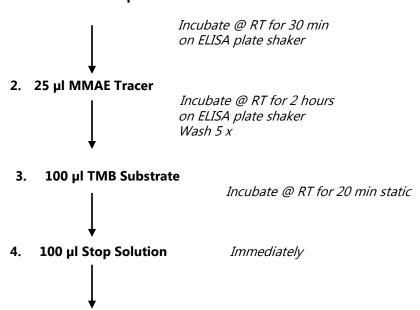
DILUTION	OBSERVED VALUE (μg/mL)	EXPECTED VALUE (µg/mL)	RECOVERY
Calibrator 5	0.250	0.250	-
20% + 80% buffer	0.058	0.050	116.0%
40% + 60% buffer	0.118	0.100	118.0%
60% + 40% buffer	0.141	0.150	94.0%
80% + 20% buffer	0.226	0.200	113.0%
Calibrator 7	1.000	1.000	-
20% + 80% buffer	0.162	0.200	81.0%
40% + 60% buffer	0.379	0.400	94.8%
60% + 40% buffer	0.554	0.600	92.3%
80% + 20% buffer	0.893	0.800	111.6%

**Spike Recovery**Calibrator level 4 and 6 is equal volume mixed with calibrator level 3, 5, and 7 and tested. The results are as follows:

Spiked Sample	OBSERVE D VALUE (µg/mL)	EXPECTED VALUE (µg/mL)	RECOVERY
Cal. 4	0.125	0.125	-
Cal. 4+Cal3 (0.063)	0.089	0.094	94.7%
Cal. 4+Cal5 (0.250)	0.183	0.188	97.6%
Cal. 4+Cal7 (1.000)	0.460	0.563	81.7%
Cal. 6	0.500	0.500	-
Cal. 6+Cal3 (0.063)	0.268	0.282	95.0%
Cal. 6+Cal5 (0.250)	0.345	0.375	92.0%
Cal. 6+Cal7 (1.000)	0.647	0.750	86.3%

#### **MMAE- ADC EIA: Condensed Assay Protocol**

### 1. 100 µl calibrators and unknown samples



5. Read absorbance at 450 nm within 10 minutes

#### **REFERENCES**

1.sandhya Girish, et al. Clinical pharmacology of trastuzumab emtansine (T-DM1): an antibody–drug conjugate in development for the treatment of HER2-positive cancer. Cancer Chemother Pharmacol (2012) 69:1229–1240

MMAE Antibody Drug Conjugate (ADC) ELISA Assay Kit Catalog Number: KTR-757

#### **Warranty Information**

Eagle Biosciences, Inc. warrants its Product(s) to operate or perform substantially in conformance with its specifications, as set forth in the accompanying package insert. This warranty is expressly limited to the refund of the price of any defective Product or the replacement of any defective Product with new Product. This warranty applies only when the Buyer gives written notice to the Eagle Biosciences within the expiration period of the Product(s) by the Buyer. In addition, Eagle Biosciences has no obligation to replace Product(s) as result of a) Buyer negligence, fault, or misuse, b) improper use, c) improper storage and handling, d) intentional damage, or e) event of force majeure, acts of God, or accident.

Eagle Biosciences makes no warranties, either expressed or implied, except as provided herein, including without limitation thereof, warranties as to marketability, merchantability, fitness for a particular purpose or use, or non-infringement of any intellectual property rights. In no event shall the company be liable for any indirect, incidental, or consequential damages of any nature, or losses or expenses resulting from any defective product or the use of any product. Product(s) may not be resold, modified, or altered for resale without prior written approval from Eagle Biosciences, Inc.

For further information about this kit, its application or the procedures in this kit, please contact the Technical Service Team at Eagle Biosciences, Inc. at info@eaglebio.com or at 866-411-8023.